IGF 2017 Workshop Evaluations

Statistical Synthesis

Slots Available & 'Cut-Off' Score

>> 80 workshop slots to fill in the programme

Compared with the 96 workshops ultimately on the schedule in 2016, this will allow more space for Government and IGO-organized open forums, HOT TOPICS and a potential track of NRI-focused sessions

>> 72 workshops with highest scores automatically accepted

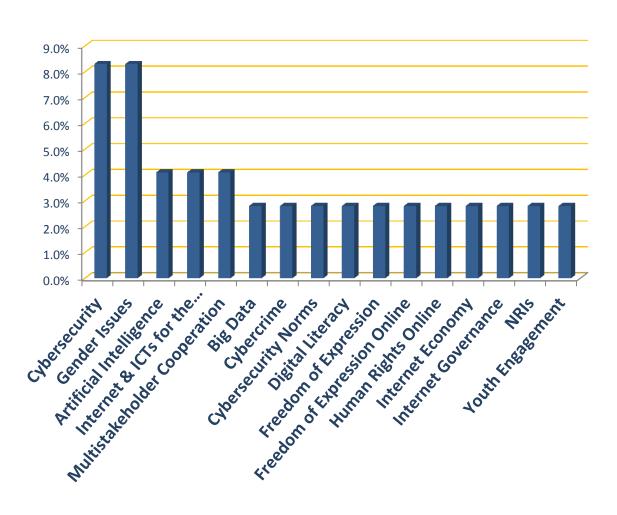
This will leave 8 slots to be filled with proposals which are either 'wild cards', help redress regional/stakeholder imbalances, or both

>> Score cut off at 4.04 for automatic acceptance

In order to fill a target number of 80 slots and leave a certain number empty for 'wild cards' and others, this was the most reasonable cut-off – 7 workshops are tied with the next highest score (4.05) and 2 workshops are tied with the next lowest score (4.035)

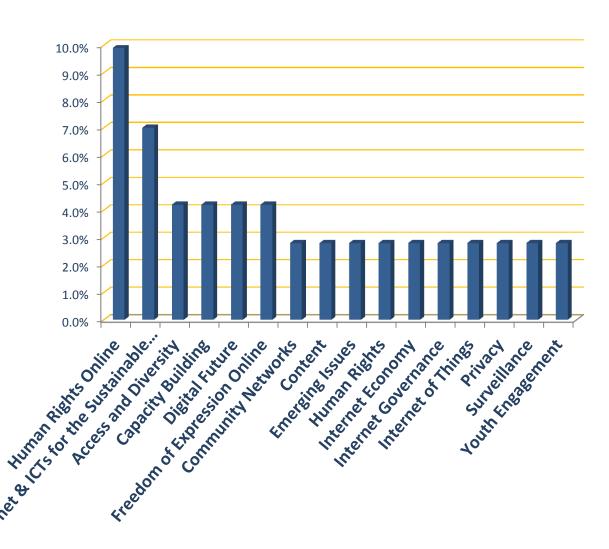
Top 72 Graded Proposals

Thematic Tags – 1st Tags Used More than Once



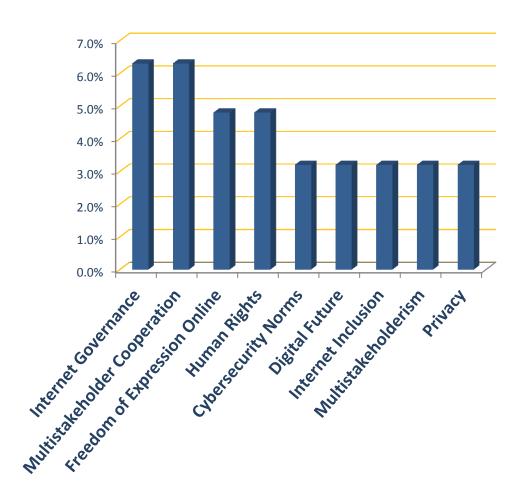
	TAG 1 (NEW TAGS IN RED)	SELECTION FREQUENCY > 2%
1	Cybersecurity	8.3%
2	Gender Issues	8.3%
3	Artificial Intelligence	4.1%
4	Internet & ICTs for the Sustainable Development Goals	4.1%
4	Goals	4.1%
5	Multistakeholder Cooperation	4.1%
6	Big Data	2.8%
7	Cybercrime	2.8%
8	Cybersecurity Norms	2.8%
9	Digital Literacy	2.8%
10	Freedom of Expression	2.8%
11	Freedom of Expression Online	2.8%
12	Human Rights Online	2.8%
13	Internet Economy	2.8%
14	Internet Governance	2.8%
15	NRIs	2.8%
16	Youth Engagement	2.8%

Thematic Tags – 2nd Tags Used More than Once



	TAG 2 (NEW TAGS IN RED)	SELECTION FREQUENCY >2%
1	Human Rights Online	9.9%
	Internet & ICTs for the Sustainable	
2	Development Goals	7.0%
3	Access and Diversity	4.2%
4	Capacity Building	4.2%
5	Digital Future	4.2%
6	Freedom of Expression Online	4.2%
7	Community Networks	2.8%
8	Content	2.8%
9	Emerging Issues	2.8%
10	Human Rights	2.8%
11	Internet Economy	2.8%
12	Internet Governance	2.8%
13	Internet of Things	2.8%
14	Privacy	2.8%
15	Surveillance	2.8%
16	Youth Engagement	2.8%

Thematic Tags – 3rd Tags Used More than Once



	TAG 3 (NEW TAGS IN RED)	SELECTION
		FREQUENCY >2%
1	Internet Governance	6.3%
2	Multistakeholder Cooperation	6.3%
3	Freedom of Expression Online	4.8%
	., _, .	4.00/
4	Human Rights	4.8%
Е	C. barra a constant Names	2 20/
5	Cybersecurity Norms	3.2%
6	Digital Future	3.2%
O	Digital Fature	3.2/0
7	Internet Inclusion	3.2%
,	memer menasion	3.2/0
8	Multistakeholderism	3.2%
		0.2,0
9	Privacy	3.2%
	,	

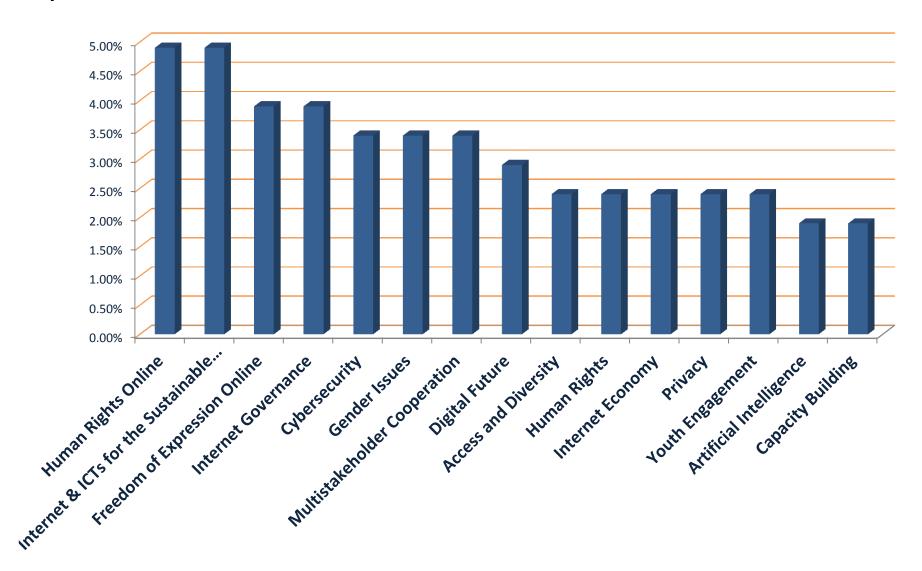
Thematic Tags – Overall Use

ALL TAGS (NEW TAGS IN	SELECTION	ALL TAGS (NEW TAGS IN	SELECTION	•	SELECTION	ALL TAGS (NEW TAGS IN	SELECTION
RED)	FREQUENCY	RED)	FREQUENCY	RED)	FREQUENCY	RED)	FREQUENCY
1 Human Rights Online Internet & ICTs for the Sustainable Development	4.90%	24 BRICS	1%	47 Child Safety	0.50%	70 Future Internet	0.50%
2 Goals	4.90%	25 Community Networks	1%	48 Climate Change	0.50%	71 Global Citizenship	0.50%
Freedom of Expression 3 Online	3.90%	Confidence Building 26 Measures	1%	49 Cloud Computing	0.50%	72 ICANN	0.50%
4 Internet Governance	3.90%	27 Content	1%	50 Community Empowerment	0.50%	73 Inclusive Societies	0.50%
5 Cybersecurity	3.40%	28 Cybercrime	1%	31 Copyright	0.50%	Interconnection and Price 74 Regulation	0.50%
6 Gender Issues Multistakeholder	3.40%	29 Data protection	1%	52 Corporate Accountability Counter and Alternative	0.50%	75 International Geneva	0.50%
⁷ Cooperation	3.40%	30 Digital Inclusion	1%	53 Narratives	0.50%	76 Internet-based Innovation	0.50%
8 Digital Future	2.90%	31 Digital Rights	1%	54 Critical Internet Resources	0.50%	77 Jurisdiction	0.50%
9 Access and Diversity	2.40%	32 Digital Trade	1%	55 Data	0.50%	78 Law Enforcement Leaving No One Behind in	0.50%
10 Human Rights	2.40%	33 Digital Transformation	1%	56 Data breaches	0.50%	79 the Digital Future	0.50%
11 Internet Economy	2.40%	34 Digital Work	1%	57 Data Localization	0.50%	80 Net Neutrality	0.50%
12 Privacy	2.40%	35 Disinformation	1%	58 Decision makers	0.50%	81 Openness	0.50%
13 Youth Engagement	2.40%	Enhancing Accessibility for 36 Persons with Disabilities Environmental Impact of	1%	59 Democracy	0.50%	82 Platforms	0.50%
14 Artificial Intelligence	1.90%	37 ICTs	1%	60 Development	0.50%	83 Public Policy	0.50%
15 Capacity Building	1.90%	38 Fakenews	1%	61 Digital Divide	0.50%	84 Rule of Law	0.50%
16 Cybersecurity Norms	1.90%	39 Hate Speech	1%	62 Digital Economy	0.50%	85 Security	0.50%
17 Digital Literacy	1.50%	40 Inclusive Digital Futures	1%	63 Digital Geneva Convention	0.50%	86 Social Justice	0.50%
18 Emerging Issues	1.50%	41 Internet Inclusion	1%	64 Domain Name System	0.50%	87 Social Media	0.50%
19 Freedom of Expression	1.50%	Multilingualism and Local 42 Content	1%	65 e-commerce	0.50%	88 Virtual Reality	0.50%
20 Internet of Things	1.50%	43 NRIs	1%	66 Emerging Tech	0.50%	89 Youth Participation	0.50%
21 Multistakeholderism	1.50%	44 Surveillance	1%	67 Empowerment	0.50%		
22 Access to Information	1%	45 Algorithms	0.50%	68 Encryption	0.50%		
23 Big Data	1%	46 Blocking	0.50%	69 Enhanced cooperation	0.50%		

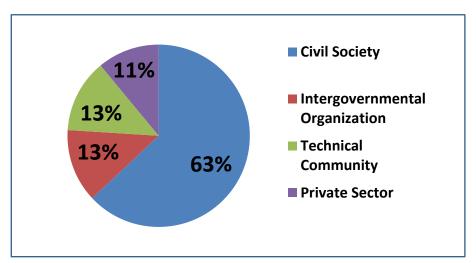
Top 72 Proposals

Thematic Tags – Overall Use

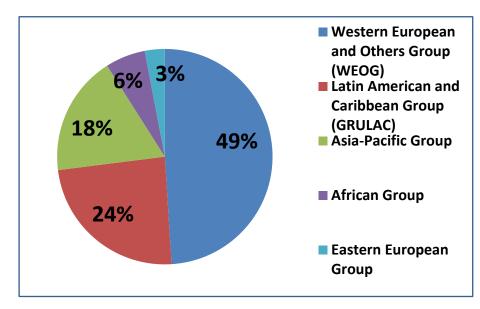
Top 15 Most Used



Stakeholder and Regional Groups

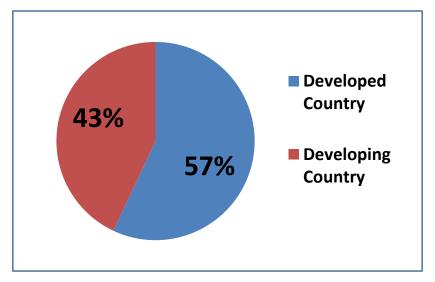


	# of	
Stakeholder Group	Proposals	% of Proposals
Civil Society	16	630/
Civil Society	46	63%
Intergovernmental		
Organization	9	13%
Technical Community	9	13%
Private Sector	8	11%

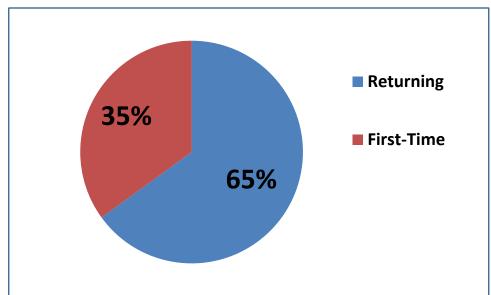


		% of
Regional Group	# of Proposals	Proposals
Western European and Others Group (WEOG)	35	49%
Latin American and Caribbean Group (GRULAC)	17	24%
Asia-Pacific Group	13	18%
African Group	5	6%
Eastern European Group	2	3%

Developing vs. Developed Countries; First-Time vs. Returning Proposers

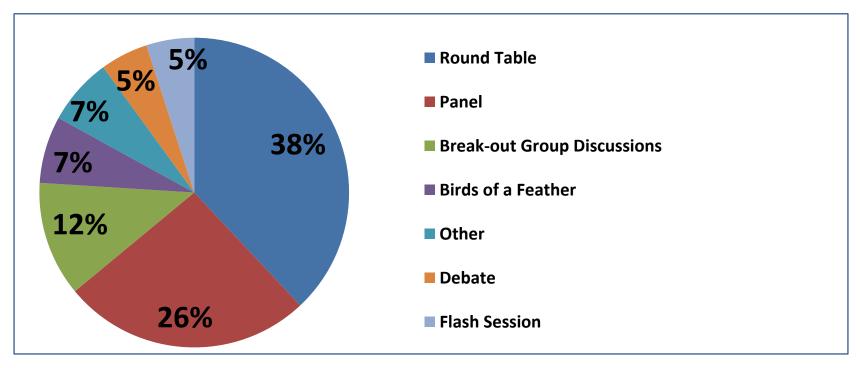


	# of Proposals	% of Proposals
Developed		
Country	41	57%
Developing		
Country	31	43%



	# of Proposals	% of Proposals
Returning	47	65%
First-Time	25	35%

Session Types



Session Type	# of Proposals	% of Proposals
Round Table	27	38%
Panel	19	26%
Break-out Group Discussions	8	12%
Birds of a Feather	5	7%
Other	5	7%
Debate	4	5%
Flash Session	4	5%

Comparative View: Tags

Top 72 Proposals (NEW IN RED)

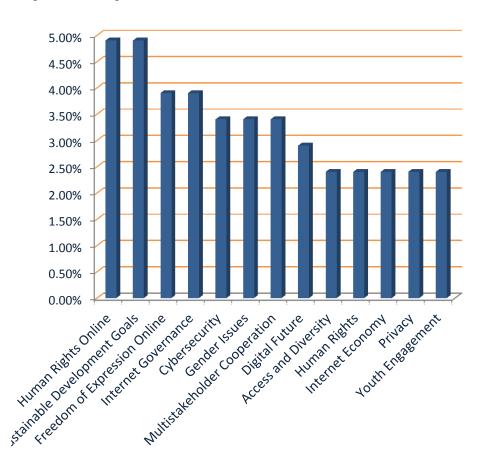
1	Human Rights Online	4.90%	23	Big Data	1%
	Internet & ICTs for		24	BRICS	1%
	the Sustainable		25	Community Networks	1%
2	Development Goals	4.90%		Confidence Building	
	Freedom of		26	Measures	1%
3	Expression Online	3.90%	27	Content	1%
4	Internet Governance	3.90%	28	Cybercrime	1%
5	Cybersecurity	3.40%	29	Data protection	1%
6	Gender Issues	3.40%	30	Digital Inclusion	1%
	Multistakeholder		31	Digital Rights	1%
7	Cooperation	3.40%	32	Digital Trade	1%
8	Digital Future	2.90%	33	Digital Transformation	1%
9	Access and Diversity	2.40%	34	Digital Work	1%
10	Human Rights	2.40%	35	Disinformation	1%
11	Internet Economy	2.40%		Enhancing Accessibility	
12	Privacy	2.40%	36	for Persons with Disabilities	1%
13	Youth Engagement	2.40%		Environmental Impact	
14	Artificial Intelligence	1.90%	37	of ICTs	1%
15	Capacity Building	1.90%	38	Fakenews	1%
16	Cybersecurity Norms	1.90%	39	Hate Speech	1%
17	Digital Literacy	1.50%	40	Inclusive Digital Futures	1%
18	Emerging Issues	1.50%	41	Internet Inclusion	1%
	Freedom of			Multilingualism and	
19	Expression	1.50%	42	Local Content	1%
20	Internet of Things	1.50%	43	NRIs	1%
21	Multistakeholderism	1.50%	44	Surveillance	1%
22	Access to Information	1%			

All Proposals (NEW IN RED)

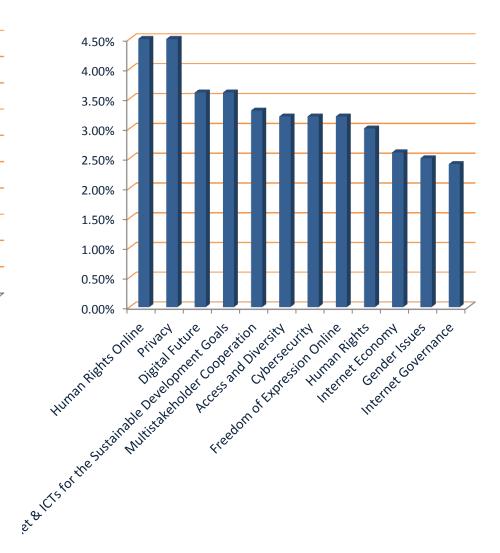
1	Human Rights Online	4.5%	24	Big Data	1%
2	Privacy	4.5%	25	Cyber Security	1%
3	Digital Future	3.6%	0.6	F	40/
	Internet & ICTs for the		26	Freedom of Expression	1%
	Sustainable Development		27	Capacity Building	1%
4	Goals	3.6%			
	Multistakeholder		28	Digital Transformation	1%
5	Cooperation	3.3%	29	Good Governance	1%
6	Access and Diversity	3.2%	30	Openness	1%
7	Cybersecurity	3.2%	31	Blockchain	1%
	Freedom of Expression		32	Content	1%
8	Online	3.2%	33	Data protection	1%
9	Human Rights	3.0%	34	Digital Trade	1%
10	Internet Economy	2.6%	35	Emerging Issues	1%
11	Gender Issues	2.5%	36	Future Internet	1%
12	Internet Governance	2.4%	50	ruture internet	1/0
13	Digital Rights	1.7%	37	Multistakeholderism	1%
14	Digital Literacy	1.6%			
15	Surveillance	1.6%	38	Policies Enabling Access	1%
16	Youth Engagement	1.4%	39	Algorithms	1%
17	Artificial Intelligence	1.3%	40	Child Safety	1%
	Multilingualism and Local		11	Community Notworks	10/
18	Content	1.3%	41	Community Networks	1%
19	Critical Internet Resources	1.2%	42	Cybersecurity Norms	1%
20	Digital Economy	1.2%		, ,	
21	Digital Inclusion	1.2%	43	Internet Technology	1%
22	Internet of Things	1.2%	44	Regulation	1%
23	Access to Information	1%	44	Security	1%

Comparative View: Tags

Top 72 Proposals



All Proposals



Comparative View: Stakeholder Groups; Regions; Developing Countries; First-Time Proposers; Session Types

