

Big Data for Health

Malawi Internet Governance Forum

31 May 2022

Simon Ndira, PhD, MPH
Founder, CEO
+265 997 612 787
Simon.ndira@compelling.works



Agenda

1

COMPELLING WORKS

- Who we are
- What we do
- Partners

2

BIG DATA FOR HEALTH

- What is Big Data
- Why Big Data for Healthcare?

3

Big Data Examples

- Estonia eGovernment
- Kenya m-Pesa
- Rwanda Center for Fourth Industrial Revolution (C4IR)

4

MALAWI OPPORTUNITY

- MOH Interoperability Architecture
- PALMS Data Pipeline
- Data for Development Initiative (D4D)
- The need for a transition

1 Who we are

Overview



Mission

Promoting health, wellbeing, and development through practical digital solutions



Core Values

Integrity, Competence, Transparency, Respect, Contribution, Execllence (ICTRCE)

What we do



- Deploying practical digital solutions for development
- Powering the management of development projects
- Generating knowledge for development
- Bridging the gap between digital professionals and clients



Key projects

- Blantyre Prevention Strategy
- Viral Load Results Return
- E-Register Platform Strengthening
- AlSuite enhancement

The company at a glance

Compelling.Works

Our Team



Dr Simon Ndira Founder, CEO Chief of TAS



Harold Mugeni Co-Founder, CIO



Michael Ochieng
Finance
Controller



Angelica Kiwummulo Senior Manager R&D



Patricia Khomani Deputy TAS



Jacob Mziya Senior Soutions Developer



Chris Mwase Deputy R&D Manager



Chris Kulanga Senior HIS Advisor



Ipyana Mwambila Senior Finance & Admin Officer



Maganizo Monawe Senior HIS Advisor



Chimwemwe Mputeni Senior HIS Advisor



Pike Msonda Senior Software Engineer



Lughano Mwaisunga Senior Infrastructure Engineer



Vercy Mkandawire Finance & Admin Officer



Nicholas Ondowa Finance & Admin Officer



Jackie Umuganwa Project Support Officer



Cynthia Nkosi R&D Officer

Our partners and donors include









BILL & MELINDA GATES foundation



Key Partners

2 Big Data for Health

What is Big Data?

- NYSE generates 1TB / daily
- Facebook ingests 500+ TB daily
- 2.5 quintillion (10¹⁸) bytes of data are created daily. That's 2.5 million terabytes, or 2.5 million computers with 1-terabyte hard drives.
- 90% of the data in the world today created in the last two-three years.
- 7,000 scientific papers are published each day, of which approximately 1,900 are medical papers.

"One doctor can read a medical journal maybe twice a month. Cortana can read every cancer study published in history before noon and by 3 p.m. is making patient-specific recommendations on care plans and improving outcomes."-- CEO John Damgaard, MatrixCare



Compelling.Works

Why big data for health care?

Big Data Types

Diagnostic

Descriptive

Prescriptive

Predictive



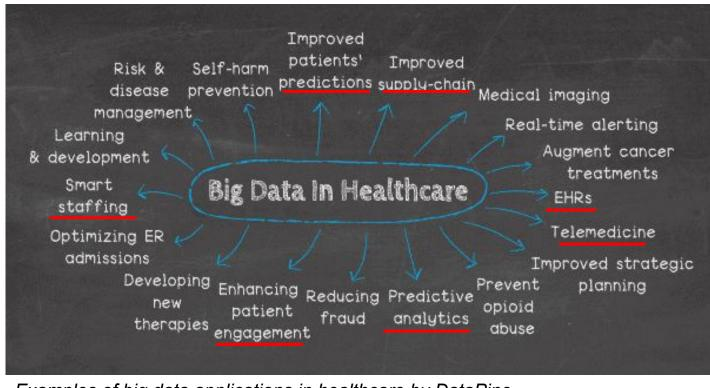
Save lives, improve the quality of life in general



Reduce cost of treatment, avoid medical errors



Predict outbreaks of epidemics; avoid preventable diseases



Examples of big data applications in healthcare by DataPine

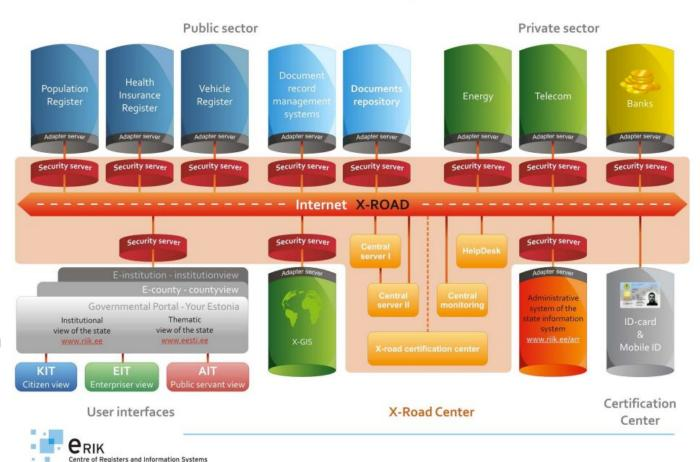
3 Big Data Examples

Example: Estonia eGovernment

- A well-functioning eGovernment
- Sparked off by the banking system and the need for personal identification for e-payment – 98% of transfers are electronic
- 2007 launch of mobile ID, digital signature on par with regular
- Central infrastructure
- Freedom to develop own system, but compatibility endorsed by permit from Min. Of Econ. Affairs and Communications (MEAC)
- eServices brought to people e.g., purchase of car insurance from gas stations, road traffic systems linked to health facilities emergency units



Estonian information system



Compelling.Works

Examples in Kenya, Rwanda



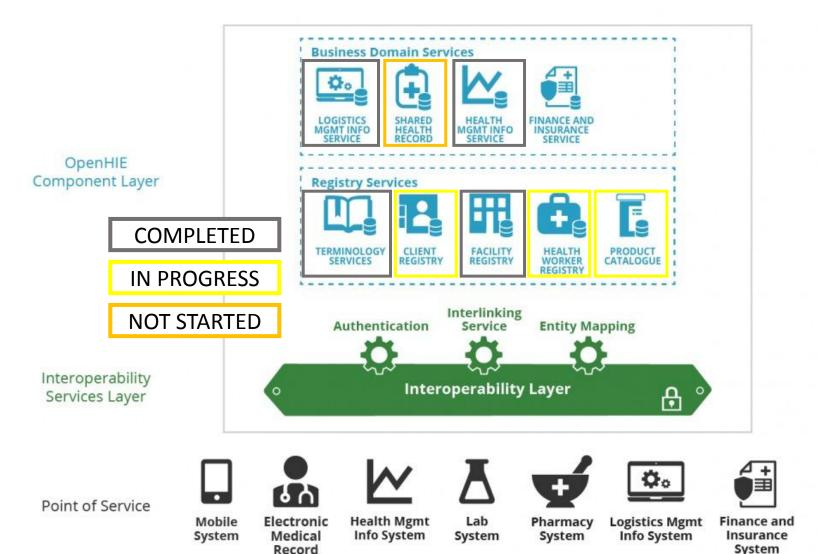
- Over 48 million subscribers as of 31st Mar 2021
- Leveraging big data to understand consumer behaviours
- Fuliza complete your M-Pesa transactions when you have insufficient funds (mobile overdraft); \$3.1bn credit portfolio **\$12m credit daily**; Standard Bank MW advanced ca. \$202.6m in 2021 translates to **\$564,000 daily** (Audit Dec 2021)
- M-TIBA put funds aside for healthcare; managed by UAP Insurance; **4.7 million** subscribers as of Jan 2021; MASM membership **145,450** (MASM, June 2021)



- Passed <u>law protecting personal</u> data on 21st October 2021
- <u>C4IR Rwanda</u> brings together key actors to (gov, industry, CSO, academica) to co-design, test, and refine policy and governance frameworks for 4IR
- Leveraging <u>Chatbots RESET</u>, a framework for governing responsible use of conversational AI in healthcare, deployed the <u>Babylon</u> platform handles more than 4,000 consultations daily using an AI triage system (WEF, Mar 2022)
- Universal health coverage reaching 90+% of the population linked to <u>Babylon</u>.

4 Malawi opportunity

OPENHIE ARCHITECTURE:

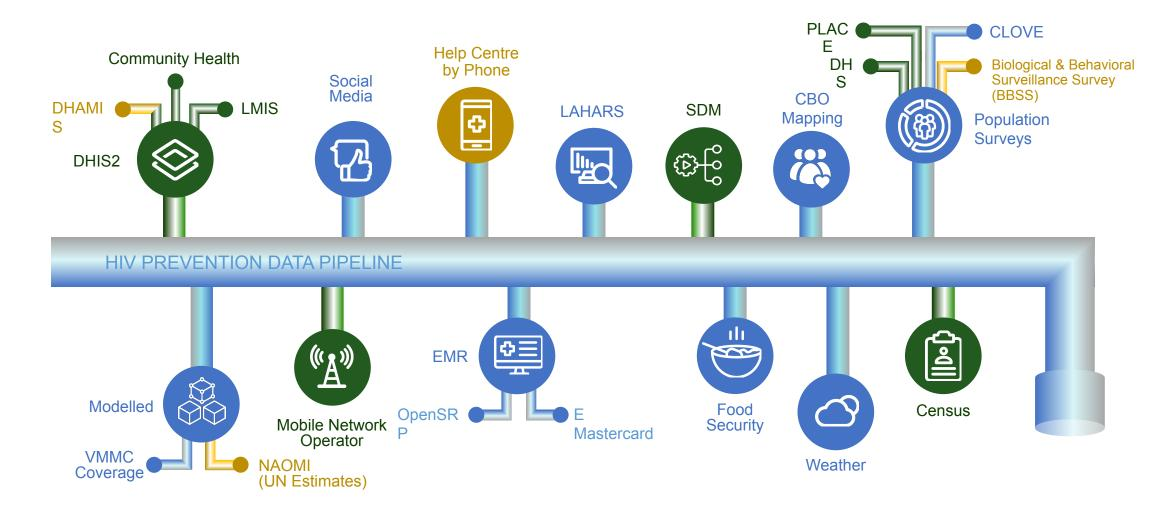


A roadmap to full interoperability consistent with international standards using locally developed open-source software:

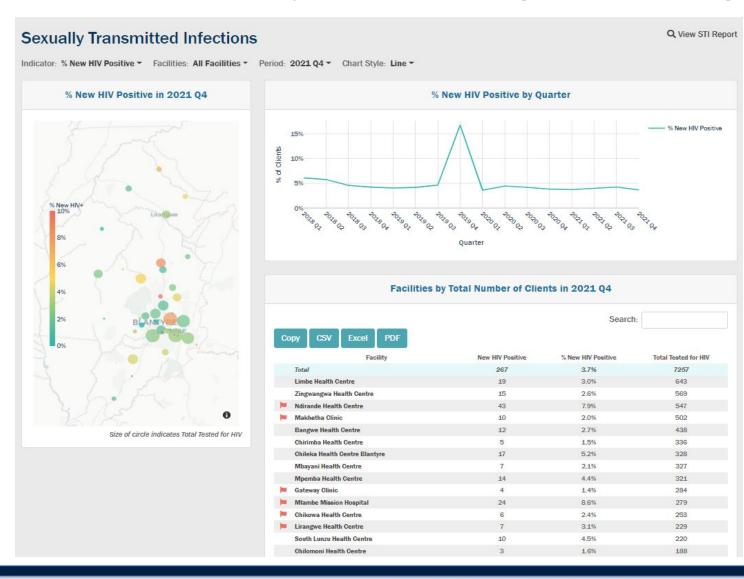
- Sustainability and value depend on this structure
- Functioning data exchange between systems = data are related and used in new, meaningful ways for HIV programming

OpenHIE 2020-05-28; CC BY 4.0

Access to Data Sources



Prevention Adaptive Learning and Management System (PALMS):



The Blantye Prevention Strategy is combating new HIV infections in Blantyre district.

PALMS integrates and analyses data from all relevant sources to support decision making along the HIV prevention cascade of prevention targeting, demand creation, service delivery, and sustained use.













Blantyre Prevention Strategy Consortium









Data 4 Development (D4D): LEVERAGING DATA FOR DEVELOPMENT THROUGH A MULTI-SECTORAL APPROACH

September 16, 2021

















OVERVIEW – THE NEED FOR A DATA FOR DEV'T TWG

Global trend in tackling world issues towards peace and prosperity for all







































MDGs -> Program-specific, silos e.g., goals 4, 5

Trend in data use for decision support

Implications on program design

- Routine data collected regularly e.g., monthly
- Denominator estimates decennial (Census)
- Sector specific data analysis
- Sector-specific custodianship



Real time data e.g., daily updates on Covid-19

MDGs -> Multi-sectoral approach e.g., 3, 6, 7, 2

- Estimates with MNO data complements Census
- Multi-sectoral approach to data use
- National custodianship (NSO)

- Sector-specific, siloed programs, BPS HIV
- Sector-specific actors and stakeholders
- Limited use of MNO data



- Consideration of the multi-sector
- Institutionalization of data use at the national level
- Increased role of regulatory bodies and TELCOs

The need for a transition

eGovernance is the foundation for success

Where we are today ...

- Non-existent or unenforced digital policies and regulations
- Fragments / siloed systems
- Sector-specific approach eHealth
- High Internet / data costs
- Health insurance gaps
- Lack of cross-boarder data flow

Where we need to be ...

- Functional and practical digital policies and regulations
- Interconnected systems
- Multisectoral approach eGovernment
- Zero-rated Internet for key services
- Universal health insurance
- Crossboard data flow

