

#### Results

## Survey 293674

Number of records in this query:	7
Total records in survey:	7
Percentage of total:	100.00%



# Field summary for A

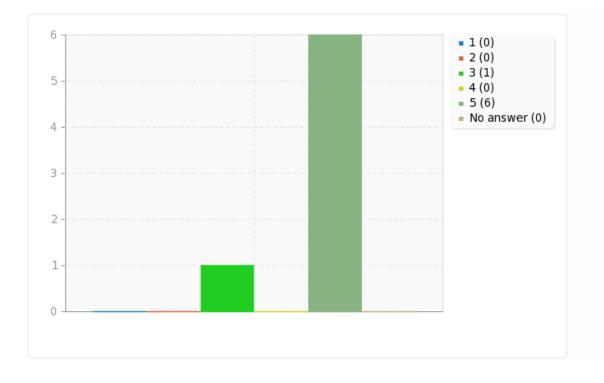
# National Development Plans to reach the SDGs should recognise public access to the internet as fundamental to bringing the next billion online.

Answer	Count	Percentage	Sum
1 (1)	0	0.00%	0.00%
2 (2)	0	0.00%	
3 (3)	1	14.29%	14.29%
4 (4)	0	0.00%	
5 (5)	6	85.71%	85.71%
No answer	0	0.00%	
Arithmetic mean	4.71		
Standard deviation	0.76		
Sum (Answers)	7	100.00%	100.00%
Number of cases	7	100.00%	



Field summary for A

# National Development Plans to reach the SDGs should recognise public access to the internet as fundamental to bringing the next billion online.



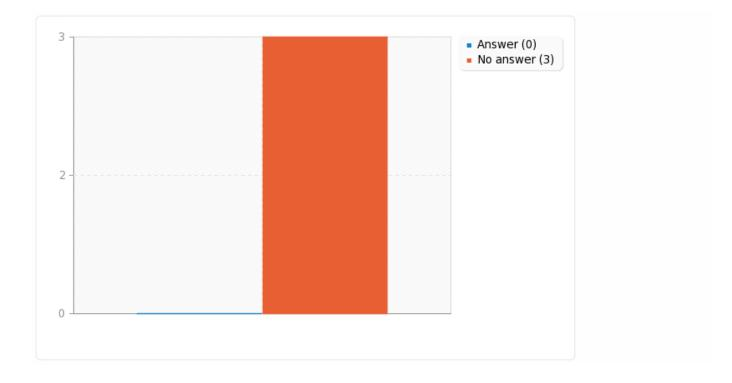


# Field summary for AA [Strengths and opportunities]

Answer	Count	Percentage	
Answer	0	0.00%	
No answer	3	100.00%	
ID	Res	sponse	



# Field summary for AA [Strengths and opportunities]



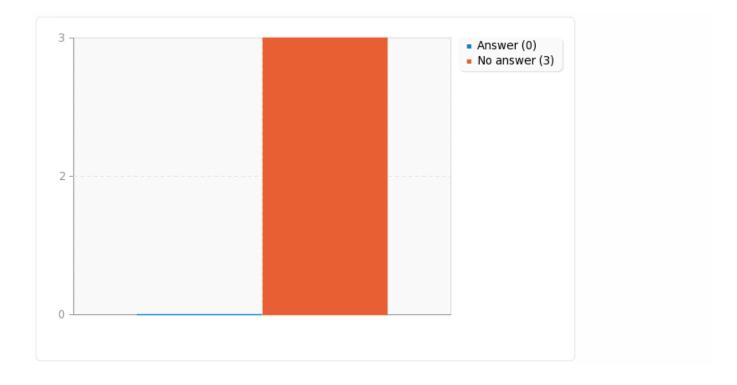


# Field summary for AA [Concerns and weaknesses]

Answer	Count	Percentage	
Answer	0	0.00%	
No answer	3	100.00%	
ID	Re	sponse	



# Field summary for AA [Concerns and weaknesses]



#### Field summary for B

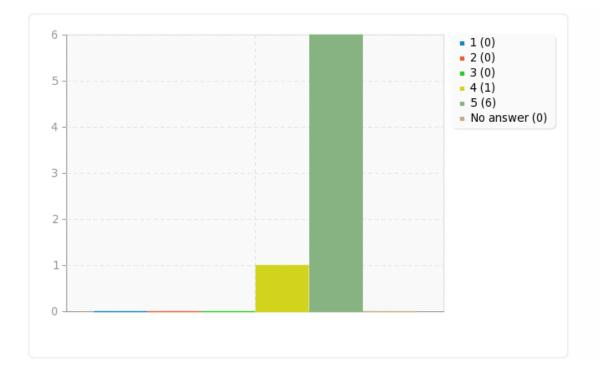
# As ICT skills and access are a crucial first step to support development, governments and policymakers should utilise libraries as an essential resource to reach as many SDG targets as possible.

Answer	Count	Percentage	Sum
1 (1)	0	0.00%	0.00%
2 (2)	0	0.00%	
3 (3)	0	0.00%	0.00%
4 (4)	1	14.29%	
5 (5)	6	85.71%	100.00%
No answer	0	0.00%	
Arithmetic mean	4.86		
Standard deviation	0.38		
Sum (Answers)	7	100.00%	100.00%
Number of cases	7	100.00%	



#### Field summary for B

As ICT skills and access are a crucial first step to support development, governments and policymakers should utilise libraries as an essential resource to reach as many SDG targets as possible.





# Field summary for BB [Strengths and opportunities]

Answer	Count	Percentage	
Answer	0	0.00%	
No answer	3	100.00%	
ID	Re	sponse	



# Field summary for BB [Strengths and opportunities]






# Field summary for BB [Concerns and weaknesses]

Answer	Count	Percentage	
Answer	0	0.00%	
No answer	3	100.00%	
ID	Re	esponse	



# Field summary for BB [Concerns and weaknesses]



#### Field summary for C

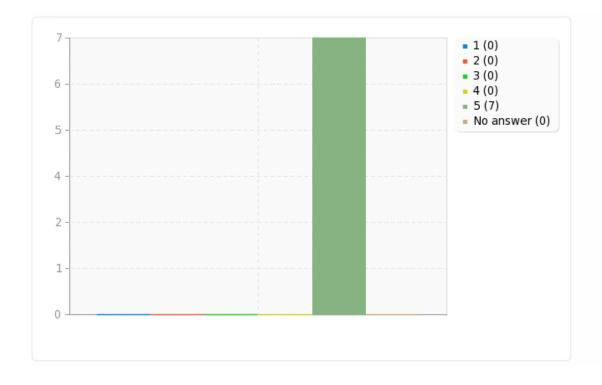
All stakeholders should recognise libraries as a vehicle to ensure universal access to the Internet and provide them with the infrastructure and resources needed (e.g. upgraded technology, high-speed internet) to support their services.

Answer	Count	Percentage	Sum
1 (1)	0	0.00%	0.00%
2 (2)	0	0.00%	
3 (3)	0	0.00%	0.00%
4 (4)	0	0.00%	
5 (5)	7	100.00%	100.00%
No answer	0	0.00%	
Arithmetic mean	5		
Standard deviation	0		
Sum (Answers)	7	100.00%	100.00%
Number of cases	7	100.00%	



Field summary for C

All stakeholders should recognise libraries as a vehicle to ensure universal access to the Internet and provide them with the infrastructure and resources needed (e.g. upgraded technology, high-speed internet) to support their services.





# Field summary for CC [Strengths and opportunities]

Answer	Count	Percentage	
Answer	0	0.00%	
No answer	3	100.00%	
ID	Re	sponse	



# Field summary for CC [Strengths and opportunities]





# Field summary for CC [Concerns and weaknesses]

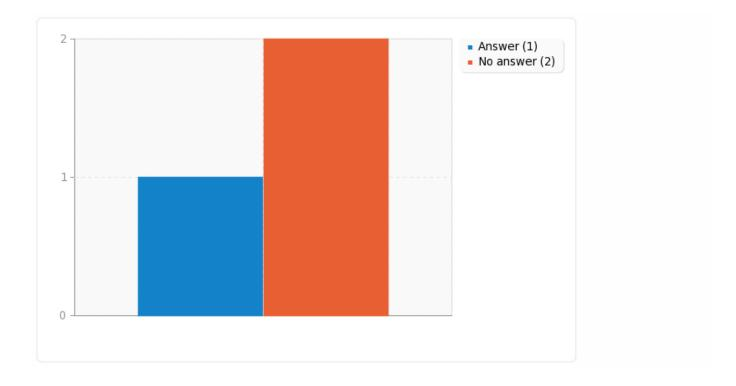
#### Optionally add brief comments

Answer		Count	Percentage	
Answer		1	33.33%	
No answer		2	66.67%	
ID	Response			
24	Descartar bibliotecas	con titulos ofensivos y n	o ajustados a la realidad de los puweblos y su	

historia. En el marco del derecho internacional y la carta de la ONU.



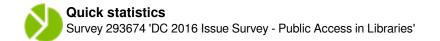
# Field summary for CC [Concerns and weaknesses]



#### Field summary for D

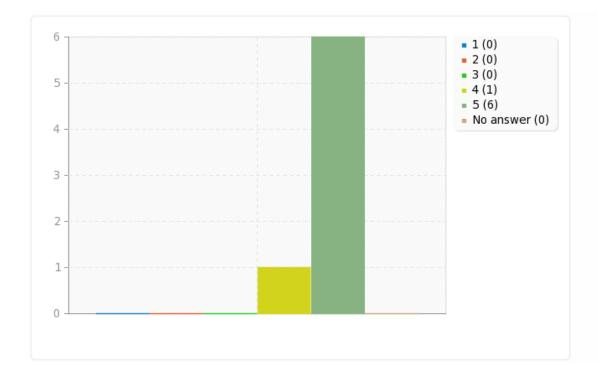
Copyright policies and legislation should create an enabling environment for universal access to information by supporting the role of libraries in providing access to digital information, particularly local content and cultural heritage.

Answer	Count	Percentage	Sum
1 (1)	0	0.00%	0.00%
2 (2)	0	0.00%	
3 (3)	0	0.00%	0.00%
4 (4)	1	14.29%	
5 (5)	6	85.71%	100.00%
No answer	0	0.00%	
Arithmetic mean	4.86		
Standard deviation	0.38		
Sum (Answers)	7	100.00%	100.00%
Number of cases	7	100.00%	



Field summary for D

Copyright policies and legislation should create an enabling environment for universal access to information by supporting the role of libraries in providing access to digital information, particularly local content and cultural heritage.





# Field summary for DD [Strengths and opportunities]

Answer	Count	Percentage	
Answer	0	0.00%	
No answer	3	100.00%	
ID	Re	sponse	



# Field summary for DD [Strengths and opportunities]





# Field summary for DD [Concerns and weaknesses]

Answer	Count	Percentage	
Answer	0	0.00%	
No answer	3	100.00%	
ID	Res	sponse	



# Field summary for DD [Concerns and weaknesses]



# Field summary for E

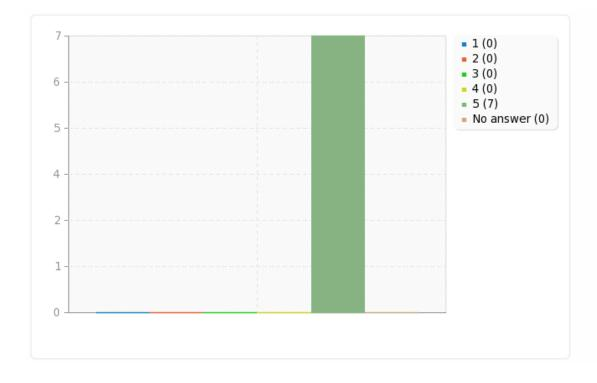
Governments, bi-lateral, and multi-lateral institutions should provide funding, staff and skill building to support libraries to offer people media and information literacy training and skills development in using technology, so that the public can access the information and services that they need.

Answer	Count	Percentage	Sum
1 (1)	0	0.00%	0.00%
2 (2)	0	0.00%	
3 (3)	0	0.00%	0.00%
4 (4)	0	0.00%	
5 (5)	7	100.00%	100.00%
No answer	0	0.00%	
Arithmetic mean	5		
Standard deviation	0		
Sum (Answers)	7	100.00%	100.00%
Number of cases	7	100.00%	



Field summary for E

Governments, bi-lateral, and multi-lateral institutions should provide funding, staff and skill building to support libraries to offer people media and information literacy training and skills development in using technology, so that the public can access the information and services that they need.





# Field summary for EE [Strengths and opportunities]

Answer	Count	Percentage	
Answer	0	0.00%	
No answer	3	100.00%	
ID	Re	sponse	



# Field summary for EE [Strengths and opportunities]



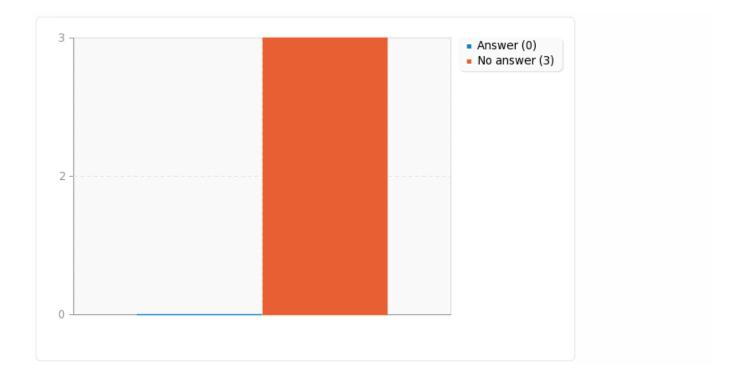


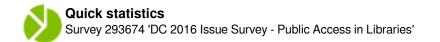
# Field summary for EE [Concerns and weaknesses]

Answer	Count	Percentage	
Answer	0	0.00%	
No answer	3	100.00%	
ID	Re	sponse	



# Field summary for EE [Concerns and weaknesses]





# Field summary for G

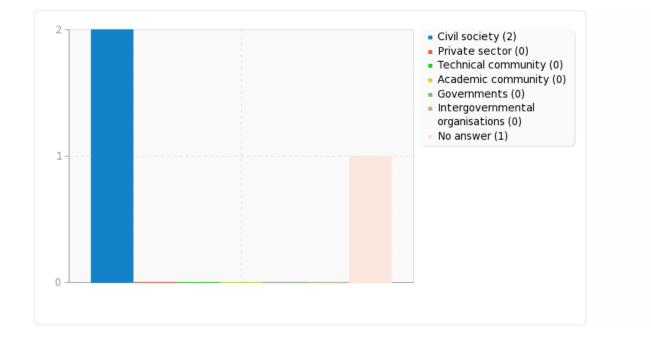
## What stakeholder group do you primarily identify as?

Answer	Count	Percentage
Civil society (A1)	2	66.67%
Private sector (A2)	0	0.00%
Technical community (A3)	0	0.00%
Academic community (A4)	0	0.00%
Governments (A5)	0	0.00%
Intergovernmental organisations (A6)	0	0.00%
No answer	1	33.33%



## Field summary for G

#### What stakeholder group do you primarily identify as?





# Field summary for H

## To submit, sign the form by entering your name. Names will be publicly available.

Answer	Count	Perce	entage
Answer	2	66.67	%
No answer	1	33.33	%
ID	Response		
24	Reynaldo Alonso Reyes		
30	Vrikson Acosta www.linkedin.com/in/vrikson-acosta www.twitter.com/Vrikson_Acosta		