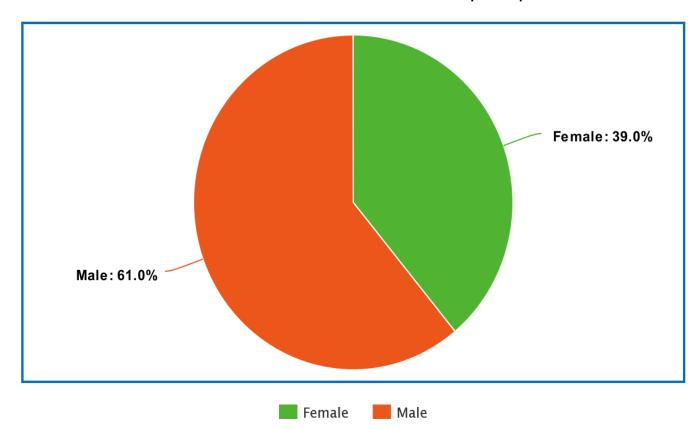
Internet Governance Forum 2019

A summary of the Gender Report Cards

Gender distribution of online and onsite participants

39% of the onsite and online participants were women.

A 2% dip from IGF 2018.

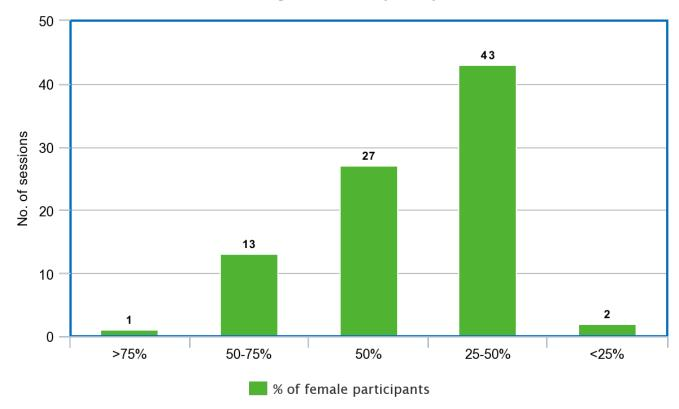


Gender Diversity of Participants

Percentage of female participants

Number of female participants recorded for 86 sessions at IGF 2019.

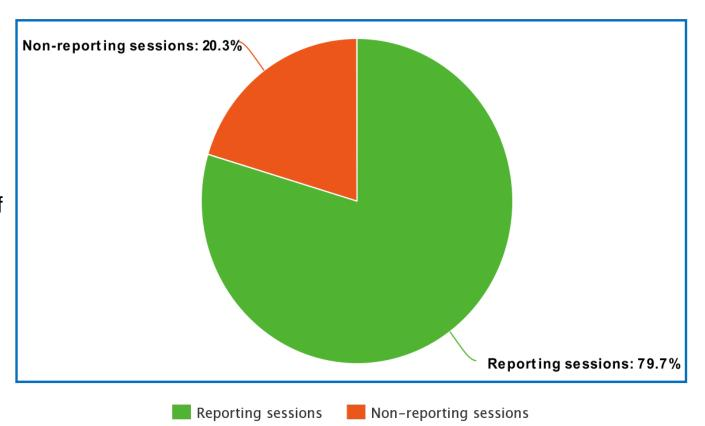
At IGF 2018, most sessions were in the buckets >50% & 50%



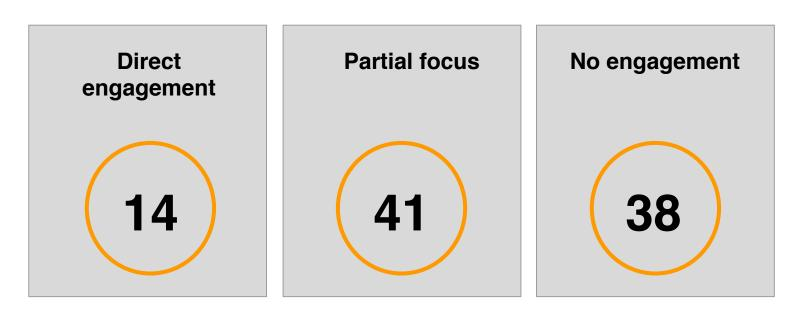
IGF 2019 Session Reports

Gender report cards were filled out for 94 sessions out of 118 sessions.

An increase in the no. of reporting sessions by almost 40% from IGF 2018



Relevance of gender as a topic



Data recorded for 93 sessions. No information on 24 sessions.